

1100 Straight Stairlift The Stairlift Designed for Your Everyday



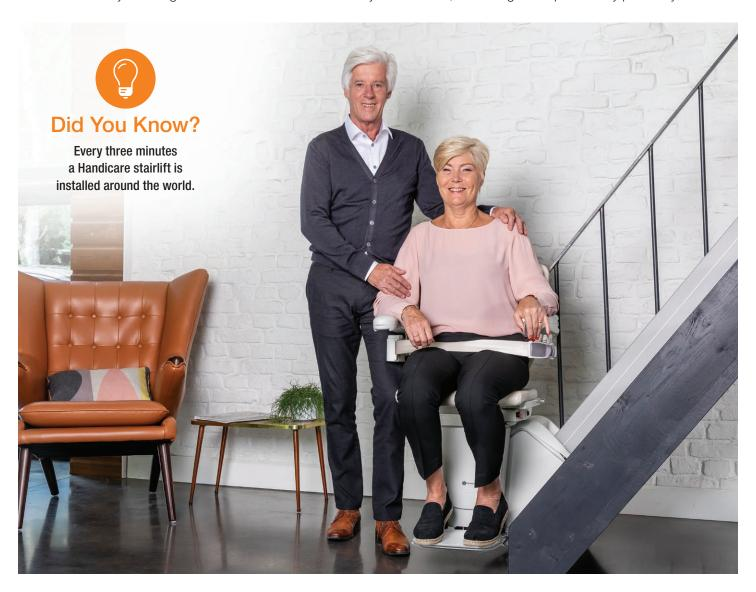
Continue living in the home you love by regaining your independence and conquering the struggles of staircases.

Handicare offers stairlift solutions that provide freedom of movement throughout your home, allowing you to age in place free from everyday obstacles. No matter what your staircase looks like, our compact and customized stairlifts can be installed anywhere. We have millions of satisfied customers worldwide with a dealer network across North America to support you.

Ultra Slim Profile. Revolutionary Technology.

The Handicare 1100 Straight Stairlift features next generation technology with an ultra-streamlined design that takes up less space on your stairs. The Patented Multi-Drive System will ensure your stairlift is operating at peak levels at all times with no reduction in performance ever.

With the 1100, we eliminated the traditional tooth rack model and invested in a friction drive system to power our next gen stairlift. We've achieved a quieter, smoother, more robust stairlift that's much easier to maintain. The modern aesthetic combined with stylish design allows the 1100 to blend into any environment, becoming a complementary piece in your home.



Features for Your Convenience



Compact and Upgradable

The 1100 folds up easily maximizing the space for family members to go up and down the stairs as needed.

We know back pain and aches can occur anytime, that's why we made our 1100 easy to upgrade. Powered footrest and seat swivel can be added after installation for your convenience.



Easy-to-Use and Maintain

Ergonomic and intuitive to use, the joystick on the armrest smoothly operates the 1100.

Pet owners rejoice, the 1100 features four brush heads that constantly clean the rail from dust and hair, ensuring your lift is always spotless. The tooth rack free design also eliminates the necessity for grease on the rail offering a clean finish today and tomorrow.



Always Charged

The 1100 comes standard with Continuous Charge, your lift is always being charged anywhere on the track!



Handicare's **EasyGlide** Technology ensures an exceptionally smooth ride up and down the stairs; when you reach the top landing or bottom the 1100 gently glides to a halt, avoiding an abrupt sudden stop.



Remote Control

Send for your stairlift at the touch of a button with the included remote control. Two are included with your 1100 with holders for both the top and bottom landings.

Features for Your Safety



Safety First

The optional powered footrest allows you to fold and unfold the footrest without having to bend down, an anti-slip texture on the footrest provides a better foot grip when seated and departing.

The 1100 is also fitted with multiple safety sensors which stop the stairlift whenever it runs into an obstacle.



Swivel Automatically

The 1100 makes it easy to get off the lift at the top of landings, simply hold the toggle switch in the direction of the landing to turn the seat for a controlled departure.

With 80 degrees of tilt, you face more of your top landing providing a greater security blanket when getting up from your 1100.

Available in manual or powered options.



Retractable Seatbelt

The 1100 comes equipped with an easy-to-use retractable seat belt, a standard feature that provides added security when safely seated in your stairlift.



"Maintaining a stairlift is expensive."

Cost-effective parts, maintenance friendly design, and Handicare's industry-leading warranty make the 1100 the smart choice.



Patented Multi-Drive Technology

We've built multi-drive into a stairlift! In the unlikely event of a motor issue, you have three others to transport you safely to the top or bottom of the stairs. An emergency stop button is also located on the bottom of the chair.



A Stairlift Suited for Any Interior

We designed the 1100 to be a smart, stylish complement to everything else in your home. The modern aesthetic is welcome in any home décor and is available in a warm vanilla beige upholstery.


Featuring our comfortable Style Seat in a leatherette finish, the seat surface is easily wipeable and cleans effortlessly.

The ultra slim rail beautifies the 1100, simply there is no other rail on the market that competes with its overall look and sleek profile, a non-obtrusive design that quietly blends in with your staircase.

Frequently Asked Questions

We strive for 100% customer satisfaction. That is why we go the extra mile to offer you the highest standards of service and answer your questions in the best way possible. We partner with the industry's leading dealers that have a track record of exceptional local support.

We have listed some of our customers' most frequently asked questions. Should you have further questions, please contact your local dealer for a free, no-obligation consultation.



Can a stairlift be installed on my staircase?

Handicare offers a wide selection of stairlifts for straight and curved stairs. With a variety of lift models we are able to provide a suitable solution for each setting regardless of whether the stairs are narrow, steep, curved or long, indoor or outdoor. Handicare always has a solution for your staircase.

Does it take major renovation to install a stairlift in my home?

No! The 1100 Straight Stairlift is simply installed onto the stair treads. Because it is fixed to the staircase, you don't have to worry about any further modification to your home.

What happens to my stairlift during a power outage?

A power failure is no reason to worry. Your Handicare stairlift will use its batteries to remain operational and can still be used for at least 10 rides up and down the stairs. The 1100 features Constant Charge, providing charging anywhere on the track so it is ready for use 100% of the time.

Will the stairlift match my décor?

The 1100 features a modern design and can complement all interior colors with its vanilla beige upholstery.

What's the price of a stairlift?

Since every stairlift is customized, the price varies in regards to the stairlift configuration. However, we offer a number of solutions to work within your budget.

1100 Straight Specifications

Safe Working Load (SWL)

30-45°: 309 lb (140 kg) 46-50°: 287 lb (130 kg)

Staircase Angle

30-50°

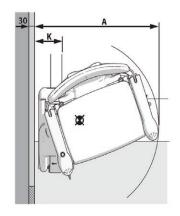
Speed

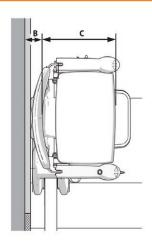
0.5 ft / sec (0.15 m / sec)

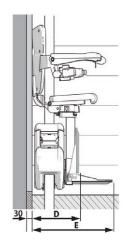
1100 Style Seat Dimensions

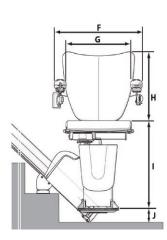
A Swivel radius, minimum	25.4 in (645 mm)
B Wall to inner seat back	2.4 in (60 mm)
C Seat depth	15.4 in (390 mm)
Folded width to footplate, minimum	12.6 in (320 mm)
Copen width to edge footplate, minimum	20.9 in (530 mm)
F Armrest width, external	22.6 in (575 mm)
G Armrest width, internal	17.7 in (450 mm)
H Seat back height	15.7 in (400 mm)
Footplate to seat height	16.9–20.5 in (430–520 mm)
J Footplate height, minimum	2.75 in (70 mm)
Track intrusion into staircase, minimum	6.3 in (160 mm)

Some of the above dimensions depend on the characteristics of the staircase in the home. Handicare reserves the right to alter designs and specifications without prior notice.











 ϵ

Are you ready to take back your independence with the 1100?

Call 1-888-637-8155 or visit www.handicareusa.com

